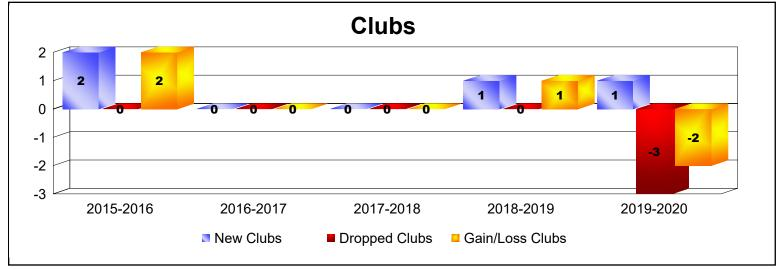
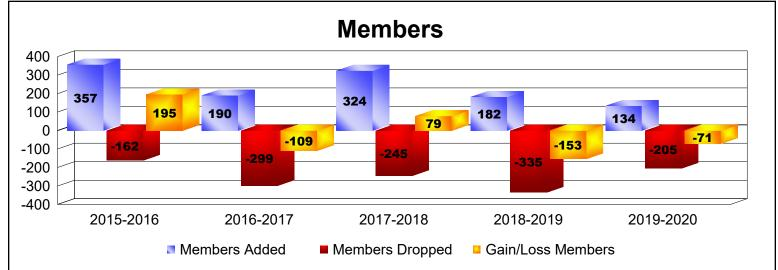
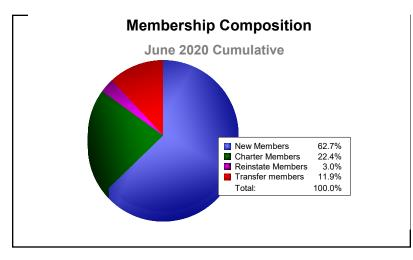
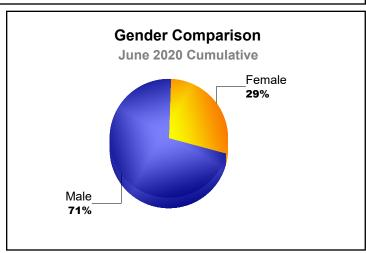
District 105CE As of June 2020 Cumulative

Year	New Clubs	Dropped Clubs	Gain/ Loss Clubs	New Members	Charter Members	Reinstate Members	Transfer Members	Total Member Added	Total Members Dropped	Gain/ Loss Members
2015-2016	2	0	2	190	148	0	19	357	-162	195
2016-2017	0	0	0	150	9	7	24	190	-299	-109
2017-2018	0	0	0	284	2	16	22	324	-245	79
2018-2019	1	0	1	134	24	5	19	182	-335	-153
2019-2020	1	-3	-2	84	30	4	16	134	-205	-71
Average	1	-1	0	168	43	6	20	237	-249	-12









MBR0065 Page 1 of 1 7/7/2020 3:45:22AM